

Premium<sup>™</sup> Vinyl Windows & Patio Doors





## Modern Style

### AFFORDABLE LUXURY

Designed with performance in mind while presenting beauty, durability and modern style, JELD-WEN<sup>®</sup> Premium<sup>™</sup> Vinyl windows and patio doors deliver a wide range of features and options designed to match the style and vision of your home. The breadth and flexibility of our Premium Vinyl product line makes it an ideal solution from light commercial projects to roll-up-your-sleeve residential replacement projects.



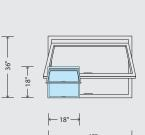
## Contents

Styles & Sizing	04
Casement Windows	06
Awning Windows	08
Single-Hung Windows	10
Double-Hung Windows	12
Fixed, Radius & Geometric Windows	14
Sliding Windows	16
Bay & Bow Windows	18
Sliding Patio Doors	20
Multi-Slide Patio Doors	22
Finishes & Trim	24
Performance Glass Options	25
Divided Lites	26
Screens	27
Window & Patio Door Hardware	28
About JELD-WEN	30
Warranty	31

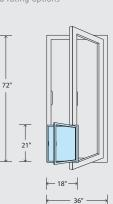
## Styles & Sizing

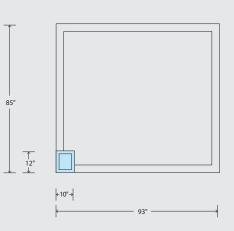
### WINDOW CAPABILITIES

Minimum/maximum sizing may differ when selecting enhanced rating options





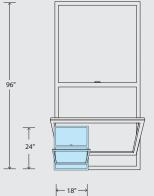


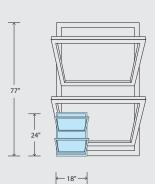


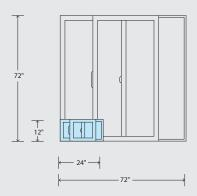
AWNING

CASEMENT

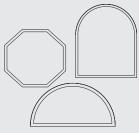
FIXED







SINGLE-SLIDING













DOUBLE-HUNG

BOW

Bow windows have a 10-degree angle and can scale from 3 to 5 lites

- 48" -







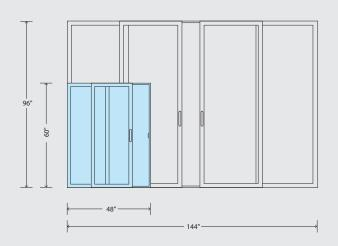
\*Tilt single-hung shown. Side-load single-hung minimum (12" x 24") maximum (48" x 96")

BAY

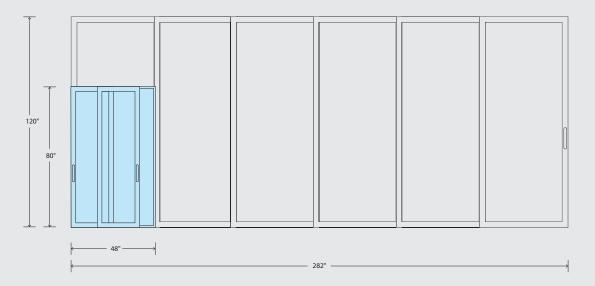
Available in 30- and 45-degree angles

### PATIO CAPABILITIES

Minimum/maximum sizing may differ when selecting enhanced rating options



SLIDING PATIO DOOR



MULTI-SLIDE PATIO DOOR

Max panel sizes 4' x 10' and 5' x 8'

## Casement Windows

### LET IN THE FRESH AIR

The simplicity of design is always on display with a casement window. This operating type of window provides maximum ventilation and allows the sash to be opened outward to the left or right.









## Awning Windows

### GO WITH THE GENTLE FLOW

Placed over doors or in combination with other windows, the awning makes a unique and practical statement in many architectural styles. It is hinged at the top and opens out from the bottom in an outward swing.





## Single-Hung Windows

### SIMPLE & SMART

These windows are best suited to traditional architectural styles. Single-hung windows feature a bottom sash that lifts vertically towards a fixed top sash and tilts in for easy cleaning and maintenance.









#### INTEGRAL LIFT RAIL

Windows are meant to be opened. Designed with ease of operation and durability in mind. Lift away and let the fresh air in.



#### EVEN SIGHT LINES

Achieve total symmetry with our even sight line option. Even sight lines are an available option on singlehung and sliders.



#### HYBRID SILL

An integral sill riser paired with a sloped and pocketed sill provides improved protection against water infiltration.



#### CLASSIC DESIGN

A modern take on traditional design. A wide frame offers the appearance of a wood window, while the narrow sash design allows for maximum daylight.



#### WINDOW OPENING CONTROL DEVICE (WOCD)

WOCD limits the sash opening to less than four inches.





## Double-Hung Windows

### UNIVERSALLY APPEALING

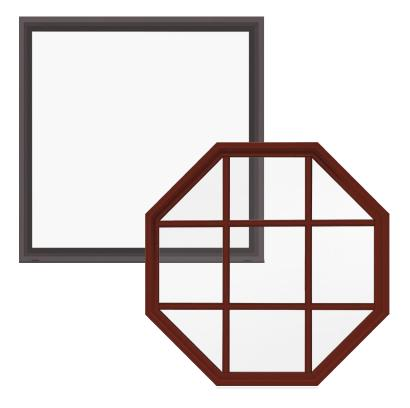
Double-hung windows are best suited to traditional architectural styles. They feature an upper and lower sash that slide vertically past each other in a single frame. Both sashes tilt in for convenient cleaning.



## Fixed, Radius & Geometric Windows

### GEOMETRICALLY BEAUTIFUL

Each fixed, radius and geometric window is unique. These windows are direct- or sash-glazed and come in a wide array of beautiful shapes, such as half-round, quarter-round, full-round, segment arch and elliptical.













## Sliding Windows

### CLEAN & SIMPLE

Clean lines and a streamlined look set the tone for each of our single-sliding windows. One sash in this type of window slides horizontally in grooves or tracks towards the fixed sash.



## Bay & Bow Windows

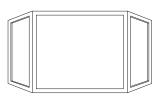
### THINK OUTSIDE THE BOX

Add a new dimension to your living space with bay or bow windows. Our bow windows feature a set of joined windows that can open up a small space and increase your view. Bay windows also open up a space and can provide a shelf for plants or decoration. All bay and bow windows are available with head and seat boards and support systems for reliable installation.









BOW

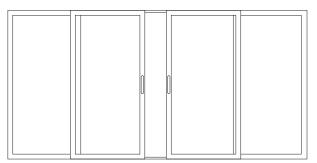





## Sliding Patio Doors

### BRING THE OUTDOORS IN

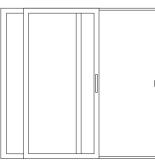
Outdoor living spaces become an extension of the indoors with our Premium<sup>™</sup> Vinyl patio doors because they're ideal for nearly any patio or deck. The sliding doors open smoothly and easily by sliding along horizontal tracks. For a French door appearance, select optional wide stiles.



4-PANEL: OXXO



3-PANEL: OXO, XOO, **OOX** 



2-PANEL: XO, **OX** 

## Multi-Slide Patio Doors

### A BREADTH OF SIZES & OPTIONS

Take a simple and elegant approach to creating large, open spaces. The Premium<sup>™</sup> Vinyl Multi-Slide patio door makes a dramatic statement, opening up rooms and connecting seamlessly to the outdoors. Create light open spaces with up to six-panel units reaching 10-feet in height and 24-feet wide. Low maintenance combined with several design choices makes our Multi-Slide patio doors a great choice, especially for smaller budgets.

1		8

Regionally available—contact your dealer for details





## Finishes & Trim

### INTERIOR & EXTERIOR FINISHES

This is where you personalize your Premium<sup>™</sup> Vinyl windows and patio doors for their appearance on the inside and outside of your home. Choose interior and exterior colors and the style of trim to match the look of your home inside and out.\*

#### FRAME OPTIONS



FLUSH FRAME



INTEGRAL NAIL FIN



POCKET FRAME



FLAT CASING FRAME

#### RETROFIT BRICKMOULD FRAME IS DESIGNED TO SIMPLIFY YOUR LIFE

The easy-to-install retrofit brickmould Premium<sup>™</sup> Vinyl windows from JELD-WEN are a smart, simple solution to window replacement. Featuring an innovative frame system with an integral nailing fin, they can be installed quickly compared to traditional window replacement systems. And because the design works seamlessly with the home's existing siding, they can be used with virtually all types of siding.

#### STANDARD INTERIOR & EXTERIOR FINISHES



### EXTERIOR EVERTONE<sup>™</sup> COLORS



Note: color swatches are for representation only and may not match our colors exactly

\*Not all frame types are available on patio doors. Please consult your dealer for details. \*\*Chestnut Bronze exterior color available only with white interior on the multi-slide patio door

#### INTERIOR LAMINATE WOODGRAIN



Dark Oak

RETROFIT BRICKMOULD FRAME

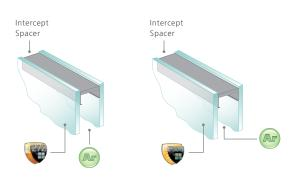
Light Oak

# Performance Glass Options

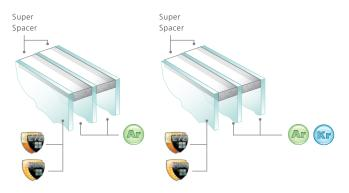
### INSULATED GLASS

High-performance Low-E glass combined with advanced spacer systems and gas sealed between the panes are key elements bringing comfort to you and your home. The JELD-WEN® Premium<sup>™</sup> Vinyl windows and patio doors glass package options were designed with energy efficiency in mind.

DOUBLE-PANE PACKAGES



#### TRIPLE-PANE PACKAGES



#### TINTED GLASS

Tinted glass reduces glare and is ideal for areas that get a lot of direct sunlight in the summer. We offer green, gray, bronze, reflective gray and reflective bronze tinted glass.



#### LAMINATED GLASS

Laminated glass consists of panes of glass with an invisible interlayer, sandwiched together to create an extremely sturdy glass unit. This provides increased protection for home safety and from incidental impact; it also provides an improved barrier against sound and harmful UV rays.

#### ENERGY STAR®



Many JELD-WEN<sup>®</sup> windows and doors are ENERGY STAR<sup>®</sup> certified, which means they exceed the minimum energy code requirements for the climate region in which you live. JELD-WEN has been a proud ENERGY STAR<sup>®</sup> Partner since 1998.

#### TEXTURED GLASS

Let light in while maintaining privacy with textured glass. We offer a wide range of textures to meet your aesthetic preferences. Five of our most popular choices are shown here.



#### TEMPERED GLASS

This type of glass is treated with heat, so it can withstand greater force or pressure on its surface, and it will not break into sharp pieces.

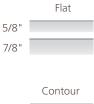
## Divided Lites

Add architectural interest to your JELD-WEN<sup>®</sup> Premium<sup>™</sup> Vinyl windows with one of our decorative grille options. These options include simulated divided lites (SDL) for an authentic look, full-surround (FS) wood grilles that can be removed for easy cleaning and maintenance-free grilles between the glass (GBG).

#### GRILLES BETWEEN THE GLASS (GBG)



This option provides style without the upkeep. Select from three widths in flat or contoured metal grilles in many of our clad colors.






#### SIMULATED DIVIDED LITES (SDL)




For a true "paned" window look, our simulated divided lites feature bars that are permanently adhered to both the interior and exterior glass; a shadow bar between the panes of glass is also available. Choose divided lites in four bar widths.



## Screens\*

Today's screen options are capable of much more than keeping out insects. With a fine, black fiberglass mesh and light gloss finish, BetterVue<sup>®</sup> insect screens do a beautiful job of keeping insects away.\*





View through fiberglass mesh screen (standard)



BETTERVUE® SCREEN

View through BetterVue® insect screen (upgrade)

#### PATIO DOOR SCREENS

Choose from aluminum or fiberglass mesh screen options.

\*Insect screens are intended to allow air and light in, while keeping insects out. They are not intended to stop children from falling through an open door or window. For safety screens and other security devices, contact your local building supply retailer.

## Window Hardware

### OPEN TO DESIGN

All hardware pieces are created to beautifully complement the look and style of the windows while operating with surgical precision. There's a certain heft to the quality that you'll feel in the form and finish of every hinge, knob, lock and pull.

#### STANDARD HARDWARE FINISHES



#### OPTIONAL HARDWARE FINISHES



Brass

Brushed Polish Chrome Brass

Bronze

## WINDOW HARDWARE OPTIONS

Casement and Awning	Single-Hung and Sliding	Double-Hung
MULTIPOINT LOCK	MAG-LOCK®	STYLE CAM-LOCK
	STYLE CAM-LOCK	A LIBELD YVIEW
STANDARD FOLDED NESTING HANDLE	WEN-LOCK®*	

Note: color swatches are for representation only and may not match our colors exactly

\*Only available on ADA-compliant models

## Patio Door Hardware

### FULLY OPERATIONAL

The styles and finishes add to the elegance while the ease of operation and various locking options add to the security. Finish your patio with the hardware that's just right.

## STANDARD OPTIONAL HARDWARE FINISHES HARDWARE FINISHES

White Desert Sand

Almond

Bright Brushed Chrome Chrome

Satin Nickel

Polished Antique Brass Brass

Oil-Rubbed Chestnut Bronze

Bronze

## PATIO HARDWARE OPTIONS

Sliding Patio	Multi-Slide Patio			
MULTIPOINT STANDARD	ARCH STANDARD	SIGNATURE UPGRADE	RECESSED UPGRADE	
	G			
<b>Colors:</b> White, Desert Sand, Almond, Brushed Chrome, Polished Brass, Antique Brass and Chestnut Bronze	<b>Colors:</b> White, Desert Sand, Almond and Oil- Rubbed Bronze Exterior (with White Interior Only)	<b>Colors:</b> White, Bright Chrome, Satin Nickel, Oil-Rubbed Bronze and Chestnut Bronze	<b>Colors:</b> White, Bright Chrome, Satin Nickel, Oil-Rubbed Bronze and Chestnut Bronze	

## About JELD-WEN

### DEDICATION FROM DAY ONE

Since 1960, when JELD-WEN began with one millwork plant, we've been dedicated to crafting windows and doors that enhance the beauty and functionality of your home. Today we continue that tradition with products that are durable and worry-free. It's the result of innovation as the driving force in all that we do. It begins in the forests where our Premium<sup>™</sup> lumber is harvested. In addition to responsible sourcing practices, we reuse and recycle as much of our raw resources as possible. Innovation is also at the heart of our design and manufacturing process. With JELD-WEN, you can expect products that are more than just beautiful on the outside. The inner workings of our windows and doors are engineered to function flawlessly for years to come.







### WARRANTY

† For additional information, including a complete copy of JELD-WEN's Limited Warranty and care and maintenance information, please visit **jeld-wen.com or jeld-wen.ca** or contact JELD-WEN at 1-888-JWHelpU (1-888-594-3578).



© 2017 JELD-WEN, Inc. This publication and its contents are owned or licensed by JELD-WEN, Inc. and are protected by U.S. and international copyright laws as well as other intellectual property laws. JELD-WEN is a registered trademark of JELD-WEN, Inc. All other trademarks, trade names, service marks, logos, and the like (whether registered or unregistered) are owned or licensed by JELD-WEN, Inc. Third party company names, product names, trade names, etc. may be trademarks of their respective owners. Unauthorized use or duplication of JELD-WEN intellectual property is prohibited. JELD-WEN reserves the right to change product specifications without notice. Please visit our website, **jeld-wen.com**, for current information. All rights reserved. **11-520A 04/17** 

