





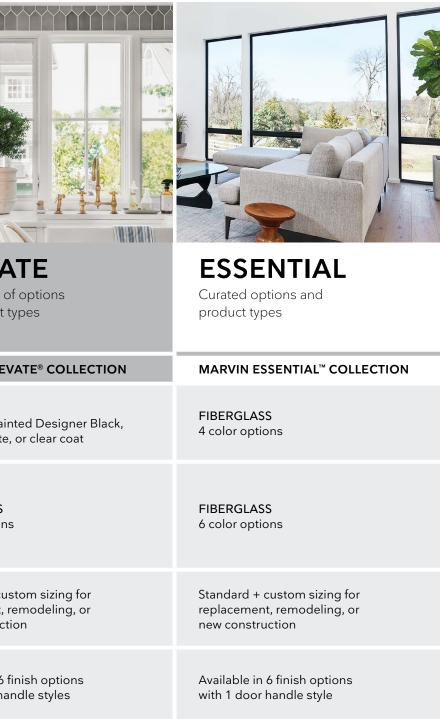
THE MARVIN PORTFOLIO

2

The Marvin portfolio consists of five product lines organized into three distinct collections defined by the degree of design detail and customization opportunities.

Marvin windows and doors offer exceptional performance, energy efficiency, low maintenance, and quality you can see, feel, and touch to help bring your vision to life.

	<image/> <section-header><section-header><section-header></section-header></section-header></section-header>	<image/> <section-header><section-header></section-header></section-header>	<image/> <section-header><section-header></section-header></section-header>	ELEVA Wide range of and product ty
INTERIORS	WOOD 6 species options + custom 2 painted or primed options 6 stains + clear coat	EXTRUDED ALUMINUM 5 color options	EXTRUDED ALUMINUM 6 solid colors, 4 woodgrain finishes	WOOD Bare pine, pain painted White,
EXTERIORS	EXTRUDED ALUMINUM 19 colors + custom or WOOD 3 species + custom	FIBERGLASS 5 color options	EXTRUDED ALUMINUM 6 solid colors, 4 woodgrain finishes	FIBERGLASS 6 color options
SIZING	Standard + custom sizing for replacement, remodeling, or new construction	Fully customizable sizing for remodeling or new construction	Custom sizing for replacement, remodeling, or new construction	Standard + cus replacement, re new constructio
HARDWARE	Extensive selection including Marvin Gallery Hardware	Minimalist hardware for modern design aesthetic	Available in multiple styles, sizes, and finishes to complement the window + door aesthetics	Available in 6 fi with 2 door har
COASTAL + WATERFRONT	Hurricane Impact Zones 3 and 4, + PG 50 Products	Corrosion-resistant. High-density fiber glass frame and stainless steel fasteners are tolerant to salt and water.	All products rated for High Velocity Hurricane Zone (IZ4)	Hurricane Impa + PG 50 Produc



ipact Zone 3, ducts



Create a purely modern aesthetic at an even larger scale with our Modern product line. Made with an innovative high-density fiberglass material and designed as a modular system, achieving consistently narrow sightlines for breathtaking views has never been easier.



TABLE OF CONTENTS

2	THE MARVIN PORTFOLIO		
8	WINDOWS		
10	IODERN AWNING WINDOW		
12	MODERN CASEMENT WINDOW		
14	MODERN DIRECT GLAZE WINDOW		
16	MODERN CORNER WINDOW		
18	SKYCOVE®		
20	DOORS		
22	MODERN MULTI-SLIDE DOOR		
24	MODERN SWINGING DOOR		
26	MARVIN CONNECTED HOME		
32	MODERN AUTOMATED AWNING WINDOW		
34	MODERN AUTOMATED CASEMENT WINDOW		
36	MARVIN AWAKEN® SKYLIGHT		
38	MODERN AUTOMATED MULTI-SLIDE DOOR		
40	MODERN DESIGN OPTIONS		
42	DIVIDED LITES		
44	SILL OPTIONS		
46	CURATED COLORS		
48	HARDWARE FINISHES		
50	SCREENS		
52	MARVIN AT 7 TIDE		







MODERN AWNING WINDOW

- Modular in its design, it can be used on its own or mulled to direct glaze and casement windows (standard and automated) and the swinging door
- Choose among five color options inspired by the elements, with the option to split interior and exterior color finishes
- With both a push-out and a crank-out version, as well as an automated version (see page 32), it opens wide for unobstructed views and closes easily



INTERIOR VIEW – PUSH-OUT AWNING SHOWN IN EBONY WITH MATTE BLACK HARDWARE

- Thermally efficient to perform in demanding climates. Available in dual- and triple-pane options
- Integrated and removable screens do not intrude upon or restrict sight lines and daylight opening
- High-density fiberglass material and proprietary frame design help keep interior temperatures comfortable, while maintaining sight lines



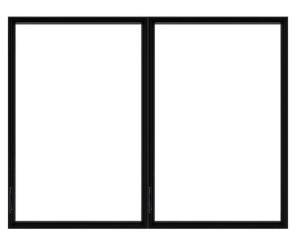
INTERIOR VIEW – CRANK-OUT AWNING SHOWN IN EBONY WITH MATTE BLACK HARDWARE





MODERN CASEMENT WINDOW

- Choose among five color options inspired by the • Modular in its design, it can be used on its own or mulled to direct glaze and awning windows (standard and elements, with the option to split interior and exterior automated) and the swinging door color finishes
- Select a push-out configuration or a crank-out with right-hand or left-hand operation. An automated version is also available (see page 34)
- Thermally efficient to perform in demanding climates. Available in dual- and triple-pane options
- Integrated and removable screens do not intrude upon or restrict sight lines and daylight opening



INTERIOR VIEW – PUSH-OUT CASEMENTS SHOWN IN EBONY WITH MATTE BLACK HARDWARE


- Wash mode hinges allow for easy cleaning from the interior
- Available with Window Opening Control Device, providing peace of mind when safety is a concern



PUSH-OUT HARDWARE SHOWN IN MATTE BLACK




CRANK-OUT HARDWARE SHOWN IN MATTE BLACK





MODERN DIRECT GLAZE WINDOW

- Meets the exacting principles and standards of true modern architecture
- Part of a unified system intentionally designed to work together, letting you configure with ease and confidence
- Allows for maximum views with large expanses of glass
- High-density fiberglass material and proprietary frame design help keep interior temperatures comfortable while maintaining sightlines



EXTERIOR VIEW - DIRECT GLAZE SHOWN IN EBONY

- Thermally efficient to perform in demanding climates. Available in dual- and triple-pane options
- Choose among five color options inspired by the elements, with the option to split interior and exterior color finishes
- Frame recess accepts a drywall return for seamless integration









MODERN CORNER WINDOW

- Direct glaze units joined together at 90° to maximize views and light within interior spaces
- Meets the exacting principles and standards of true modern architecture
- Part of a unified system intentionally designed to work together, letting you configure with ease and confidence
- Allows for maximum views with large expanses of glass
- High-density fiberglass material and proprietary frame design help keep interior temperatures comfortable while maintaining sightlines



EXTERIOR VIEW - MODERN CORNER WINDOW SHOWN IN EBONY

- Proprietary high-density fiberglass exterior for maximum strength
- Thermally efficient to perform in demanding climates. Available in dual- and triple-pane options
- Choose among five color options inspired by the elements, with the option to split interior and exterior color finishes
- Frame recess accepts a drywall return for seamless integration



INTERIOR VIEW - MODERN CORNER WINDOW SHOWN IN EBONY





SKYCOVE®

- Opens up a room to panoramic views and ushers in restorative light from four directions, adding up to 20 square feet of usable space
- Creates an intimate nook to escape and relax, yet its seat is large enough for several people to gather
- Insulated seat cavity provides improved thermal performance for comfort in all temperatures



EXTERIOR VIEW - SKYCOVE SHOWN IN EBONY

- 4° slope on top glass and flush glazing shed debris and prevent pooling
- Narrow sightlines allow for expansive, unobstructed views
- Choose among four exterior finishes and two interior finishes, with the option to mix and match




INTERIOR VIEW – SKYCOVE SHOWN IN EBONY






MODERN MULTI-SLIDE DOOR

- Allows for expansive views and connection to the outdoors with numerous configurations for easy operation
- Made with a durable high-density fiberglass exterior and a low-maintenance extruded aluminum interior
- Available in over 40 configurations. Stacked and pocket uni-directional, bi-parting, and center-stacked
- Consistent panel thickness with narrow stiles and rails, regardless of configuration or size




EXTERIOR VIEW – MULTI-SLIDE DOOR SHOWN IN EBONY WITH SATIN NICKEL HARDWARE



- Strong thermal efficiency even in the most demanding climates. Available in dual- and triple-pane options.
- d
- Minimalist hardware designed for a sleek and modern form
- Choose among five color options inspired by the elements, with the option to split interior and exterior color finishes
- An automated version is also available (see page 36)



INTERIOR VIEW – MULTI-SLIDE DOOR SHOWN IN EBONY WITH MATTE BLACK HARDWARE





MODERN SWINGING DOOR

- Pairs pure modern aesthetic with category-leading performance for design flexibility
- Inswing and outswing options are available for when limited space or exposure to the elements are considerations
- Available in X, O, XO, OX, and XX configurations, with unequal panel widths






EXTERIOR VIEW – OUTSWING DOOR SHOWN IN GUNMETAL WITH MATTE BLACK HARDWARE

EXTERIOR VIEW – INSWING DOOR SHOWN IN GUNMETAL WITH MATTE BLACK HARDWARE

- Features minimalist handle, escutcheon and two squared hinges per panel to provide a cleaner look and less disruption
- Modern windows and swinging doors can be mulled directly to swinging door jambs, allowing for a wide range of configurations
- Strong thermal efficiency even in the most demanding climates. Available in dual- and triple-pane options.



HARDWARE SHOWN IN MATTE BLACK



MARVIN®

MARVIN AWAKEN® SKYLIGHT NOT PICTURED. LEARN MORE ABOUT THESE PRODUCTS HERE.



MODERN AUTOMATED CASEMENT WINDOW

> MODERN CASEMENT WINDOW standard



WELCOME TO MARVIN CONNECTED HOME

Where stunning design and smart technology seamlessly merge to give you more convenience and control over air, light, and views. These innovative, smart window and door solutions are engineered to deliver integrated technology that luxuriously harmonizes with the world around them for truly effortless living.

Now available in select markets.





BEAUTIFUL VIEWS ARE JUST THE BEGINNING. DISCOVER CONVENIENT AND CUSTOMIZED SOLUTIONS WITH AUTOMATED WINDOW AND DOOR TECHNOLOGY THAT DELIVERS:

EFFORTLESS CONTROL

Easily control windows, skylights, and doors for accessing and enhancing airflow and natural light. Customize schedules and scenes for waking up, winding down, and everything in between. Choose preferred control options, including home automation systems, voice assistants, Marvin Home App, on-unit controls or wall switches.

\bigcirc

SEAMLESS INTEGRATION

Connect with Amazon® Alexa® to enable voice assistant. Plus, Marvin Connected Home integrates with select home automation systems like Crestron® Home and Control4,® for a seamless smart home experience.

00 0+

RESPONSIVE TECHNOLOGY

Program smart windows and skylights to automatically respond to outdoor conditions, such as temperature and humidity.



PEACE OF MIND

On-unit sensors keep rain and moisture out of your home. Rest easy knowing windows and skylights will automatically close when moisture is detected.



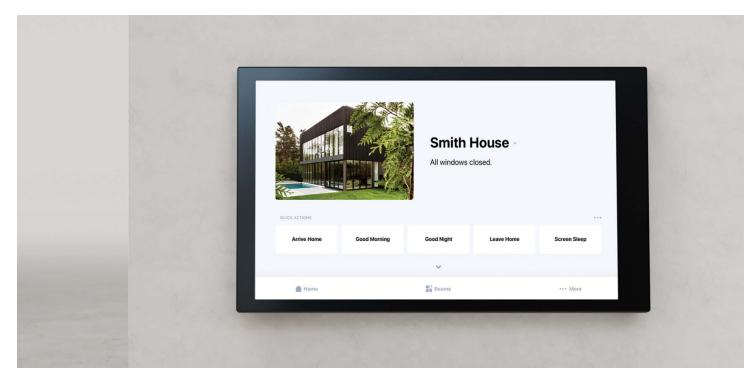
MODERN DESIGN AND AESTHETICS

Simplicity, product ingenuity, and clean aesthetics create a seamless design experience, with stunning results.

FIVE FLEXIBLE

MODES OF CONTROL

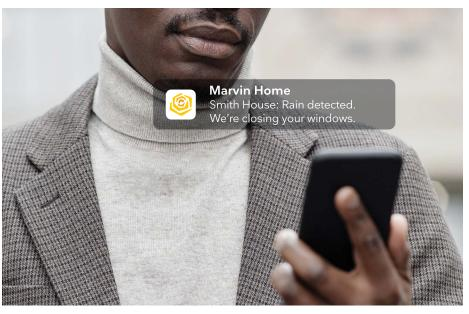
Make the most of your smart windows and doors. Choose your preferred methods of connectivity and control from these five options. It's that effortless.



1. HOME AUTOMATION SYSTEMS (CRESTRON® HOME AND CONTROL4®)



2. VOICE ASSISTANTS (AMAZON® ALEXA®)







5. ON-UNIT CONTROLS (AWNING AND CASEMENT)

3. MARVIN HOME APP (AVAILABLE ON GOOGLE PLAY® AND THE APPLE APP STORE®)

4. THIRD-PARTY SWITCH (LEFT), MARVIN AWAKEN® SKYLIGHT REMOTE (TOP RIGHT) , THIRD-PARTY CONTROL (BOTTOM RIGHT)







MODERN AUTOMATED AWNING WINDOW

. 0

- Open and close windows, check status, and operate clerestory windows
- Create scenes, set schedules, and deliver fresh air into the • Seamless integration with standard Modern windows with same exterior and interior colors and profiles home. (Some features may require a third-party solution, like a voice assistant or home automation system.) • Integrated motors deliver ultra-quiet sound performance
- Choose among five modes of control, including home automation systems, voice assistants, Marvin Home App, on-unit controls, and wall switches
- Integrated sensors automatically close window when moisture is detected or power is lost



EXTERIOR VIEW - MODERN AUTOMATED AWNING SHOWN IN EBONY WITH MATTE BLACK HARDWARE



- Concealed hardware creates expansive direct glaze window-like silhouettes
- Proprietary high-density fiberglass provides superior strength and thermal performance
- Safety features like pinch detection ensure the window won't close when obstructed











- Open and close windows, check status, and operate clerestory windows
- Create scenes, set schedules, and deliver fresh air into the home. (Some features may require a third-party solution, like a voice assistant or home automation system.)
- Choose among five modes of control, including home automation systems, voice assistants, Marvin Home App, on-unit controls, and wall switches
- Integrated sensors automatically close window when moisture is detected or power is lost



EXTERIOR VIEW - MODERN AUTOMATED CASEMENT SHOWN IN EBONY WITH MATTE BLACK HARDWARE



- Concealed hardware creates expansive direct glaze window-like silhouettes
- Seamless integration with standard Modern windows with same exterior and interior colors and profiles
 - Integrated motors deliver ultra-quiet sound performance
- Proprietary high-density fiberglass provides superior strength and thermal performance
- Manually operable on units large enough to meet egress
- Safety features like pinch detection ensure the window won't close when obstructed



MARVIN AWAKEN[®] SKYLIGHT



MARVIN AWAKEN® SKYLIGHT

- Customize skylight with optional perimeter screen, dimmable and tunable LED lighting, and room-darkening or light-filtering shade
- Largest operating skylight on the market
- Opens on all four sides for faster and more efficient air circulation



EXTERIOR VIEW - MARVIN AWAKEN® SKYLIGHT SHOWN IN EBONY



- Integrated sensors automatically close window when moisture is detected or power is lost
- Hidden perimeter screen design keeps out insects and debris without obscuring the view
- Flexible control options include home automation systems, voice assistants, Marvin Home App, and wall remote



WALL REMOTE SEE PAGE 28 FOR ALL MODES OF CONTROL.





- Have peace-of-mind knowing the status of the door's mechanical and magnetic locks. Use the Marvin Home App to remotely lock or unlock the magnetic lock. (The magnetic lock is inside the door and securely locks the door in place.)
- In case of a power outage, battery backup provides confidence the door will still open and close
- Option to program your door to open and close using the interior and exterior motion sensor and the wave motion sensor
- Choose among five color options inspired by the elements, with the option to split interior and exterior color finishes

	and the second s	
	_	

≡ My H	My Home	
Airflow		
🖨 Lights		
Shades		
Kitchen Door		,
↔ > Open	→ ← Close	
🖉 Stop	🗇 Unlock	
Dining room		>
Airflow Lights	Shades	
Home	(in the second s	

MARVIN HOME APP SEE PAGE 28 FOR ALL MODES OF CONTROL.



DIVIDED LITES

Achieve a unique aesthetic with divided lites on any Modern window or door (not available with Skycove® or Awaken® Skylight). Select from a variety of customizable patterns, available on both dual-pane and triple-pane products.

PICTURED RIGHT: EXTERIOR DETAIL OF SIMULATED DIVIDED LITES IN EBONY

PICTURED BELOW: MODERN INSWING DOOR



SIMULATED DIVIDED LITES (SDL)

Aluminum interior + exterior

⅓ inch or 1⅓ inches width

SIMULATED FRAME

Aluminum interior, high-density fiberglass exterior

2 7⁄8 inches width



SILL OPTIONS

We've innovated every aspect of the Modern product line, right down to the smallest details. We offer flush sill options for both temperate and inclement conditions, as well as a performance sill for areas where recessing isn't an option.

Modern door sills are engineered with our proprietary high-density fiberglass for superior strength and thermal performance. All door sills are available in ebony or bronze with aluminum liners and covers, with the exception of the saddle sill. (See below.)

PICTURED RIGHT: DETAIL OF THE FLUSH SILL

MULTI-SLIDE DOOR SILL OPTIONS



 FLUSH SILL

 Recommended for protected areas

 Not certified for performance

 ADA capable when installed properly



PERFORMANCE SILL
Recommended for areas where performance is needed
and the sill is not recessed

Rated and certified for performance

Not ADA capable



HIGH-PERFORMANCE SILL Rated and certified for superior performance ADA capable when installed properly

SWINGING DOOR SILL OPTIONS



```
SADDLE SILL
```

Not certified for performance ADA compliant Only available in thermally broken aluminum and in dark bronze



 LOW-PROFILE SILL

 Rated and certified for performance

 ADA capable when installed properly



PERFORMANCE SILL
Rated and certified for performance
Not ADA capable



CURATED COLORS

Our intentionally selected color palette evokes the elemental nature of modern design. Choose split interior and exterior color finishes or matching finishes designed to coordinate.





HARDWARE FINISHES

From low-profile handles to nested locks, our hardware is designed to complement clean, modern lines while delivering reliable performance. Select from a variety of finishes to fit your vision. Door hardware is available with split finishes interior and exterior.

PICTURED ABOVE: CASEMENT AND AWNING CRANK-OUT HARDWARE, AUTOMATED CASEMENT AND AWNING ON-UNIT CONTROLS, AND MULTI-SLIDE DOOR INTERIOR AND EXTERIOR MULTI-POINT LOCK SYSTEM HANDLES

SCREENS

Available for crank-out, push-out, and automated casement and awnings. Retractable screens are available for swinging doors and multi-slide doors.

PICTURED RIGHT: MODERN AWNING WINDOW

PICTURED BELOW: MODERN CASEMENT CRANK-OUT WINDOW



WINDOWS

Screen frame does not disrupt sightlines and daylight openings

High transparency mesh

Innovative latch color matched to the interior

DOORS

Retractable screens available with swinging doors and multi-slide doors

High transparency mesh



VISUALIZE YOUR PLAN

EXPERIENCE MARVIN AT 7 TIDE

No matter where you are in the country or in the build process, Marvin at 7 Tide, located in Boston, can help turn your vision into reality with either an in-person or virtual visit. This one-of-a-kind experience pairs you with an expert to guide you through your window and door selections and design options with a visualization tool.

To learn more and book an appointment, visit marvin.com/marvin-at-7-tide





Since 1912, Marvin has been a family-owned and -led company, with a legacy of innovation and commitment to the highest quality. We understand the unique opportunity windows and doors have to improve our spaces and how we feel in them. That's why we never stop pushing what's possible and inventing new solutions to channel fresh air, enhance light quality, and connect with the world around us.

MARVIN.COM/MODERN

©2024 Marvin Lumber and Cedar Co., LLC. All rights reserved. ®Registered trademark of Marvin Lumber and Cedar Co., LLC.

Amazon and Alexa are registered trademarks of Amazon Technologies, Inc. Crestron Home is a registered trademark of Crestron Electronics, Inc. Control4 is a registered trademark of Snap One, LLC. App Store is a registered trademark of Apple Inc. Google Play is a registered trademark of Google LLC.

Information regarding status of patent applications, as well as product features and specifications, is subject to change without notice.

Part #19983465. June 2024. [MUT]

Colors shown in printed materials are simulations and may not precisely duplicate product or finish colors. Contact your local Modern dealer to view actual product and finish color samples.