






1500 Single Hung Impact Windows

Relax. It's a 1500 Vinyl Collection Impact Window. For homeowners, it means added protection. For builders, rest assured you'll get the support you need — from a window line that meets tough coastal codes, and the company that builds them.

Frame **Options**





1500 VINYL COLLECTION

Protect your home

- Traditional or contemporary frame design
- Sizes to meet your needs
- Passes ASTM E1886/E1996 Large missile Impact Tests to secure your home
- Laminated glass with PVB inner layer to maintain seal in high-impact situations
- Egress Size: 3050SH, 4040SL

Color Options













Grille Types Also available with no grilles.

GBG Grilles






Thermal Performance

1500 Impact Thermal Performance Summary

3.0mm / 0.090lami / 3.0mm, no grilles								
Warm Edge Spacer	U-factor	SHGC						
Low-E impact	0.36	0.28						
Low-E ^{SC} impact	0.35	0.22						
HP impact	0.32	0.28						
HP ^{sc} impact	0.31							
Low-E2+ impact	0.31							
Low-E2+ ^{SC} impact	0.31							
HP2+ impact	0.28							
HP2+ ^{SC} impact	0.28							
Warm Edge Spacer (metal)	U-factor	SHGC						
Low-E impact	0.35	0.28						
Low-E ^{SC} impact	0.35	0.22						
HP impact	0.31	0.28						
HP ^{sc} impact	0.31							
Low-E2+ ^{sc} impact	0.30							
HP2+ ^{SC} impact	0.27							



WindowHighlights









Laminated Glass

Our impact glass uses technology similar to a car windshield with the glass bonded using heat and pressure to a PVB inner layer.

Jamb Alignment Clips

Aligns and holds frame in place during installation; enables one person to center smaller windows.

Interlocking Sashes

Sashes lock tightly together to help keep out intruders and inclement weather.

Forced-Entry Resistant Locks

Enhanced security locks meet tough AAMA forced entry requirements. Auto-lock* option available.



Auto-Lock*



Exterior

WindowSpecs

FRAME

3 1/2" dual-wall brickmould frame depth 3 /2 beveled frame depth

1 3 /8" integral nail fin set back

Optional 1/2" flush flange for block installs

Optional 3 1/2" flat casing

Optional double utility trim simplifies siding installation Custom, traditional and block sizing to meet your needs Integral J-pocket simplifies siding installations Interior/exterior accessory grooves Sloped sill for water management Screen clip Patent #: 61738783 Mixed operating and fixed integral mulls Patent #: 9038333

SASH

Interior glazed top glass Interior giazed top grass
Exterior glazed bottom glass
Interlocking sash with dual pile weatherstripping
Constant force coil balances
Dual lift rails for easy operation
United Spaces (chipped spaceately) Half screens (shipped separately)

GLASS

Double: Low-E, Low-ESC, Low-E2+, Low-E2+SC, HP, HPSC, HP2+, HP2+S0 Optional Warm Edge+ spacers Configurable STC values up to 31 Obscure and rain options

GRILLES

GBG (Grilles Between Glass) ¾" Flat, 5/8" or 1" Sculptured SDL (Simulated Divided Light) 7/8" or 1 4" with Shadow Bar Colonial, Plaza, Prairie, Diamond, Gothic patterns available

Standard forced-entry resistant cam lock Self-latching forced-entry resistant auto-lock option

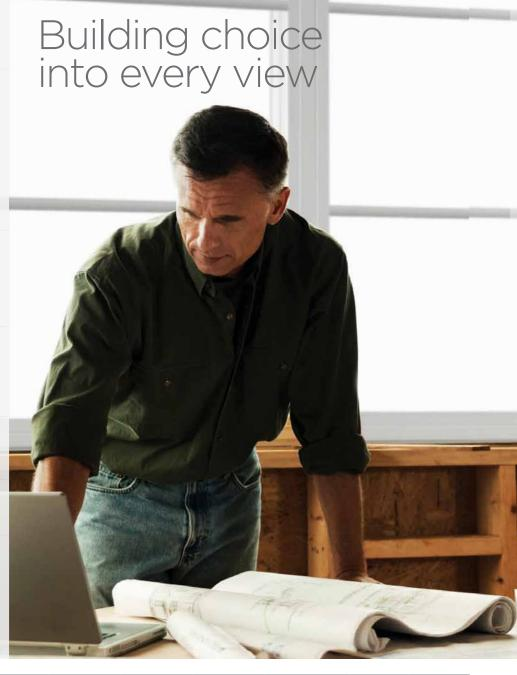
PERFORMANCE CERTIFICATIONS



FLORIDA APPROVED FL16103 For a list of Ply Gem's Florida approved products visit floridabuilding.org. Single hung FL16103 Sliding FL16102 Fixed FL16104



CANADIAN STANDARDS ASSOCIATION CERTIFIED



1500 Impact NAFS/AAMA Industry Product Performance Testing Chart										
Product Type	Impact Test Unit Size (inches)	Overall Rating	Air Infiltration (scfm/ft)	Air Exfiltration (scfm/ft)	Water Pressure (psf)	Structural Pressure (psf)	Test Standard(s)	Florida Approval	TDI Approval	
Single Hung	38 x 77.125	H-LC50	0.11	0.05	7.52	+50/-60	AAMA 506-06, 08	FL16103	WIN-1771	
	52.125 x 62	H-LC50	0.28	0.19	7.52	+50/-60	AAMA 506-06, 08	FL16103	WIN-1771	
	52.125 x 71	H-LC50	0.28	0.19	7.52	+50/-50	AAMA 506-06, 08	FL16103	WIN-1771	
Horizontal Slider (XO)	63 x 48	HS-LC50	0.08	0.07	7.52	+60/-60	AAMA 506-06, 08	FL16102		
Fixed Window	60 x 72	FW-LC50	0.00	0.00	12.11	+50/-60	AAMA 506-06, 08	FL16104	WIN-1768	

Impact units require specified glazing material, impact laminated glass, hardware and reinforcements.









For more information, call 888-9PLYGEM.

© 2020 Ply Gem® Windows & Doors, part of the Cornerstone Building Brands family. All Rights Reserved. 3711125191106/RevE/MS/CG/0720

