

**Beyond Expectations** 



Where Home Begins...

Transform the entry into a one-of-a-kind experience. One that blends artistry, craftsmanship and modern engineering. Because the entry is where home begins. And homes with uncompromising style demand uncompromising entryways.







### Curated collections inspired by style.

Classic Craft celebrates the best of design for homes with uncompromising style. Three expertly curated collections draw inspiration from the latest trends and bring your home design vision to life with unrivaled beauty, luxe craftsmanship and an attention to detail you won't find anywhere else.










Rooted in simple nostalgia, the Artíssa
Collection pays homage to the handmade
culture of the American Arts and Crafts
movement. Highlighting the beauty of
straight-forward design, this selection of
premium Classic Craft. doors features clean
lines, Shaker styling and Craftsman-inspired
glass for a casual and welcoming approach
to the entryway.





Left Page Middle: Classic Craft Mahogany Grain, Homeward Glass, Door – CCM82801, Finish – Barley Right Page: Classic Craft Fir Grain, Low-E Glass with SDLs, Door – CCA230, Sidelites – CCA210SL, Finish – Raven











# FOUNDERS Collection

A revival of traditional and rustic styling, the Founders Collection honors the historic significance of classically inspired design.

Taking a more decorative approach to the entryway, this selection of premium

Classic Craft, doors includes curved and arched details, embellished panel embossments and intricate glass designs for a noteworthy entrance with enduring style.


TRADITIONAL

TIME-HONORED

DECORATIVE

Left Page Middle: Classic Craft Mahogany Grain, Lucerna Glass, Door – CCM82802, Finish – New Earth Right Page: Classic Craft Mahogany Grain, Longford Glass, Door – CCR20523, Finish – Driftwood









# VISIONARY Collection

Artfully inspired with a confident edge, the Visionary Collection pushes the envelope of design for the next generation. Focusing on a streamlined aesthetic with a modern flair, this collection of premium Classic Craft. doors reimagines the entry with sleek lines, forward-thinking designs and minimalist details for an entrance that exudes confidence with bold appeal.

MODERN

CONFIDENT

MINIMAL

Left Page Middle: Classic Craft Fir Grain, Satin Etch Glass with SDLs, Doors – CCA82320XE, Finish – Raven Right Page: Classic Craft Walnut Grain Door – CCW8906R; Low-E Glass Direct Set Sidelite – DRS82131SL, Finish – Lynx





### An unrivaled entry experience.

A Therma-Tru<sub>\*</sub> door system with genuine Therma-Tru components is engineered with craftsman precision. And Classic Craft premium entryways take it to the next level. Thoughtfully designed with handcrafted details, innovative weather-resistant materials and premium-grade components engineered to work together, Classic Craft complete door systems elevate the entry to an entirely new level of style and performance with peace of mind from our comprehensive warranties.



#### Comprehensive warranties for peace of mind.






Uniquely designed by Therma-Tru, Classic Craft complete entryway systems are backed by a comprehensive 1x transferable lifetime limited warranty from the entry door brand building professionals choose most.\* This warranty can be transferred one time to a new owner, should you ever sell your home.



In addition, Classic Craft entryways with our handcrafted and professionally applied PrismaGuard premium stain or paint are backed by a transferable 10-year limited finish warranty – Therma-Tru's best. The balance of this finish warranty can transfer to a second owner.

Learn about our comprehensive warranties at www.thermatru.com/warranty.



### Next-level engineering.

Classic Craft complete entryway systems are designed with a full suite of premium-grade components, including ball-bearing hinges, medium-reach weatherstrip, 7-shape corner seal pads and more. Each piece is engineered with craftsman precision to create an unrivaled entry experience built to perform for a lifetime.

### Premium construction, inside and out.

Highlighting the best of craftsmanship and innovation, Classic Craft premium entryways boast impressive, well-designed features and remarkable construction. The inner workings of each Classic Craft door lay the foundation for exceptional strength, security, energy efficiency and long-term performance you can depend on for years to come.



### **Engineered for Moisture Protection**

Features composite top and bottom rails and solid hardwood edges for increased moisture and rot protection all the way around the door.



#### Designed with Authenticity

Features construction identical to wood doors with narrow stiles and rails, and flush-glazed glass options that are more than 10% wider\* to welcome more natural light into the home.



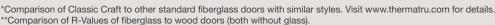
### **Tested to Withstand Mother Nature**

Designed and rigorously tested to withstand and protect from the damaging effects of harsh weather conditions.



#### Therma-Tru. Door Frame

Created specifically for Therma-Tru doors to deliver an entire entry system designed and engineered to work together to resist leaks and drafts, and help maintain energy efficiency and weather resistance.



Right Page Top: Classic Craft Walnut Grain Door – CCW8901L; Low-E Glass Direct Set Sidelite – DRS82131SL, Finish – Acorn Right Page Middle: Classic Craft Mahogany Grain, Low-E Glass with SDLs, Doors – CCM8303L, CCM8303R, Finish – Raven

Right Page Bottom: Classic Craft Canvas Door - CCV220, Sidelites - CCV100SL, Finish - Indigo





### **Designed for Long-Term Performance**

Features fiberglass skins that are 46% thicker\* for added durability and better long-term performance.



#### **Triple-Pane Construction**

Most decorative, privacy and textured glass panels are enclosed between tempered glass, offering superior quality and thermal performance.



### Crafted for a True-to-Wood Appearance

Revolutionary AccuGrain technology replicates authentic natural wood textures for a look and feel that is virtually indistinguishable from real wood.




### **Built for Strength and Security**

Constructed with a 4" wide board of engineered lumber that runs the full length of the locking side of the door for a solid natural wood feel that makes Classic Craft doors 50% stronger and 30% heavier.\*



#### Constructed for Energy Efficiency

Built with a high-performance polyurethane foam core that is four times more energy efficient than wood.\*\*



### True-to-Wood Origins

Revel in the handcrafted look and feel of a premium fiberglass entryway with true-to-wood origins. Discover exquisite textures with grains hand selected from the finest natural wood species and meticulously recreated with our revolutionary AccuGrain® technology.


## AccuGrain.

Below: Classic Craft Mahogany Grain, Low-E Glass with SDLs, Door – CCM2806, Finish – Acorn



#### Fir Grain

Designed to echo the grain of the largest species of American Hemlocks – the Western Hemlock tree – found in lush coastal rainforests of the Pacific Northwest.




## Mahogany Grain

Derived from the finest African and Honduran Mahogany, blending rustic influences with exotic roots to build upon the rich history of one of the most renowned woods in the world.


#### Canvas

Inspired by the world's most exquisite masterpieces and designed with the architectural character of finely sanded wood.









### Classic Craft<sub>®</sub> Artíssa Collection<sub>™</sub>

Casual | Relaxed | Simple

#### **Glass Options**





Homeward<sub>TM</sub>

Arborwatch.











Satin Etch

Chord

Chinchilla Rainglass

**Caming Options** 

Black Nickel Caming (1D) **Brushed Nickel Caming (1C)** 

Also Available: Low-E Glass

### Grain & Texture Options





Canvas

#### Popular looks inspired by design.

Explore more options at www.thermatru.com/ClassicCraft.



CCR9925 / Mahogany Grain with Homeward Glass Finished in Autumn Harvest



CCA2350XE / Fir Grain with Satin Etch Glass Finished in Rustic Clay



CCA4920L / Fir Grain with Low-E Glass Finished in Driftwood



CCA4920R / Fir Grain with Low-E Glass Finished in Driftwood



CCA4940XJ / Fir Grain with Chinchilla Glass Finished in Estuary



CCR20520 / Mahogany Grain with Low-E Glass Finished in Driftwood



CCM2806 / Mahogany Grain with Low-E Glass and SDLs Finished in Tumbleweed



CCA9100 / Fir Grain with Arborwatch Glass Finished in Autumn Harvest



CCA260XR / Fir Grain with Rainglass and SDLs Finished in Rustic Clay



CCV930 / Canvas with Low-E Glass and SDLs Finished in Granite



CCA1125 / Fir Grain Finished in Acorn



CCA4935 / Fir Grain Finished in Timber



CCA1149 / Fir Grain Finished in Shale



CCV050 / Canvas Finished in Canyon



CCA1166 / Fir Grain Finished in Rustic Clay



### Classic Craft<sub>®</sub> Founders Collection<sub>™</sub>

Traditional | Time-Honored | Decorative

#### **Glass Options**



Augustine.



Borrassa.



Provincial<sub>TM</sub>




Longford



Lucerna<sub>®</sub>




Satin Etch



Chord



Rainglass



Granite

### Also Available: Low-E Glass

#### **Caming Options**

- Black Nickel Caming (1D)
- Brushed Nickel Caming (1C)
- X Wrought Iron (1W)


#### Grain & Texture Options



Canvas

#### Popular looks inspired by design.

Explore more options at www.thermatru.com/ClassicCraft.



CCV1528 / Canvas with Borrassa Glass Finished in Peregrine



CCR30028 / Mahogany Grain with Provincial Glass Finished in Quarry Ridge



CCR30020 / Mahogany Grain with Low-E Finished in Raven



CCV05027 / Canvas with Augustine Glass Finished in Onyx



CCM2802 / Mahogany Grain with Lucerna Glass Finished in Driftwood



CCM306CAL / Mahogany Grain with Low-E Glass and SDLs Finished in Mulberry



CCM306CAR / Mahogany Grain with Low-E Glass and SDLs Finished in Mulberry



CCM302LXC / Mahogany Grain with Chord Glass Finished in Sandalwood



CCM302RXC / Mahogany Grain with Chord Glass Finished in Sandalwood



CCR20023 / Mahogany Grain with Longford Glass Finished in New Earth



CCM302 / Mahogany Grain with Lucerna Glass Finished in Autumn Harvest



CCV06028 / Canvas with Provincial Glass Finished in Elk



CCR205 / Mahogany Grain Finished in Barley



CCV220 / Canvas Finished in Cabernet



CCM60 / Mahogany Grain Finished in Rustic Clay



### Classic Craft<sub>®</sub> Visionary Collection<sub>™</sub>

Modern | Confident | Minimal

#### **Glass Options**



Zaha



Reeded



Satin Etch




Chord



Chinchilla



Rainglass



Granite

### Also Available: Low-E Glass

#### **Caming Options**

Black Nickel Caming (1D)
Brushed Nickel Caming (1C)

#### Grain & Texture Options







Canvas

#### Popular looks inspired by design.

Explore more options at www.thermatru.com/ClassicCraft.



CCV1851 / Canvas with Zaha Glass Finished in Canyon



CCA2400XK / Fir Grain with Reeded Glass Finished in Raven



CCA2310XE / Fir Grain with Satin Etch Glass and SDLs Finished in Barley



CCA2330XK / Fir Grain with Reeded Glass and SDLs Finished in Rustic Clay



CCA2380XE / Fir Grain with Satin Etch Glass and SDLs Finished in Shale



CCM2803 / Mahogany Grain with Zaha Glass Finished in Lynx



CCA1100 / Fir Grain Finished in Driftwood



CCA1133 / Fir Grain Finished in Shale



CCA1145 / Fir Grain Finished in Golden Wheat



CCA1150 / Fir Grain Finished in Rustic Clay



CCW903 / Walnut Grain Finished in Autumn Harvest



CCW905 / Walnut Grain Finished in New Earth



CCW906R / Walnut Grain Finished in Acorn



CCW907R / Walnut Grain Finished in Barley



CCW1000 / Walnut Grain Finished in Driftwood

### Configurations

Classic Craft, premium entryways are available in a variety of configurations to fit your home.



Single Door Optional Door Only Transom



Single Door /
One Sidelite
Optional Door Only /
Sidelite Only Transoms



Single Door / Two Sidelites Optional Elliptical Transom



Single Door /
Two Sidelites
Optional Rectangular Transom



Double Door

#### **Sidelites**



DRS2131SL Direct Set Sidelite with Low-E Glass



CCA3401SL / Fir Grain with Homeward Glass Finished in Rustic Clay



CCA1423SL / Fir Grain with Arborwatch Glass Finished in Rustic Clay



CCR1851SL / Mahogany Grain with Zaha Glass Finished in Driftwood



CCR3412SL / Mahogany Grain with Lucerna Glass Finished in Driftwood



CCA2400SL / Fir Grain with Privacy Glass Finished in Rustic Clay



CCR3408SL / Mahogany Grain with Provincial Glass Finished in Driftwood



CCV100SL / Canvas with Low-E Glass Finished in Onyx



CCR3400XHSL / Mahogany Grain with Hammered Glass Finished in Driftwood



CCR2025XKSL / Mahogany Grain with Reeded Glass and SDLs Finished in Driftwood



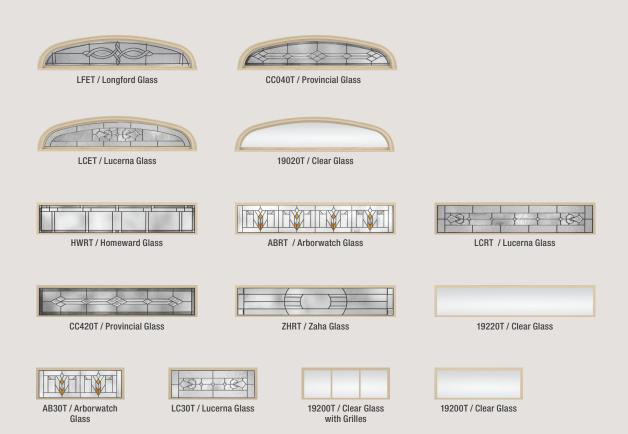
CCA2300SL / Fir Grain with Low-E Glass and SDLs Finished in Rustic Clay



CCA2310\_SL / Fir Grain with Privacy Glass and SDLs Finished in Rustic Clay



#### **Transoms**



Explore more options at www.thermatru.com/ClassicCraft.

#### PrismaGuard<sub>®</sub> Premium Finish

Explore a nature-inspired color palette of premium stains and paints designed to enhance the overall beauty of the entry.

Stains are shown on Classic Craft. Fir grain.



Chestnut

**NEW** Elk







Cabernet

**NEW** Canyon

Ruby Red

#### Multi-Point Locking System Handleset Options

Bring form and function together. Multi-point locking systems engage the door and frame at three points with handleset options to complement styles from traditional to contemporary.

Heirloom



## Finish Options



**Venture** 

Backplates: Wide Narrow Locking: Active

Inactive

**Millennium** 

#### Finish Options



Brusnea Nickel

Nickel

Oil-Rubbed Bronze





# Veris

COLLECTION

THERMA TRU

The Veris collection embodies a reconnection between home and outdoors. Sleek, minimalist designs perfectly frame the view. Expansive glass welcomes an abundance of natural light.











Visit VerisCollection.com for details.



Where Home Begins...

thermatru.com

1-800-THERMA-TRU (843-7628)

1750 Indian Wood Circle Maumee, OH 43537









#thermatru